Central Brass

Brecksville, Ohio 44141
Phone: (216) 883-0220 Fax: (440) 526-5745
www.CentralBrass.com

MODEL NOS.

0048-UA 80048-UA
SINK FIXTURE

O-Ring Compression

1/4-Turn Compression

Ceramic Units

0048-UA

0048-UA-Q

80048-UA

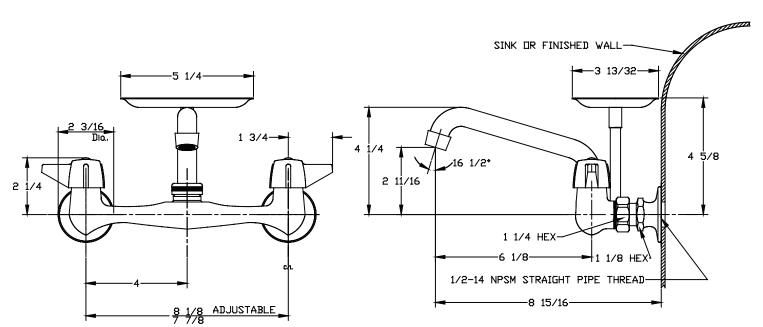
The wall mounted sink fitting is designed with a solid cast brass body with replaceable seats. The flanges are all brass and have 1/2-inch female pipe connections. The inlet supply location is adjustable by rotating the flange to obtain a 1/4-inch center variation. The 6-inch spout has a water saving aerator that limits the flow. The stems are all brass, with a double O-Ring seal and rubber seat washer (for compression stems) or ceramic sealing discs (for ceramic units). The canopy handles are zinc die cast with a chrome plated finish. The faucet and flanges are polished and copper, nickel, and chrome plated. The soap dish and post are brass with a chrome plated finish.



Flow Rate: 2.0 GPM @ 60 psi ADA Compliant and Meets ASME A112.18.1M Certified by IAPMO R&T to NSF/ANSI 61



Installation Drawing



Central Brass

Brecksville, Ohio 44141

Phone: (216) 883-0220 Fax: (440) 526-5745

www.CentralBrass.com

MODEL NOS. 0048-UA 80048-UA SINK FIXTURE

Suffix Options & Accessories

Handle variations available





Faucets with lever, wrist or elbow handles with compression or ceramic stem cartridges are ADA compliant.

Spout variations available

A1 - Suffix

8-inch Brass Tube Spout

A2 - Suffix

10-inch Brass Tube Spout

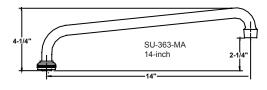
A3 - Suffix

12-inch Brass Tube Spout

A4 - Suffix

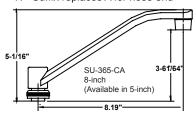
14-inch Brass Tube Spout

H - Suffix replaces A for hose end




A6 - Suffix 8-inch Brass D-Spout

H - Suffix replaces A for hose end

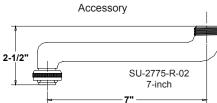


A9 - Suffix 5-inch Cast Brass Spout

H - Suffix replaces A for hose end



Cast Brass Spout Extension Accessory



Central Brass

COMPANY

Brecksville, Ohio 44141 Phone: (216) 883-0220 Fax: (440) 526-5745 www.CentralBrass.com

MODEL NO. 0048-UA SINK FIXTURE

Parts Breakdown

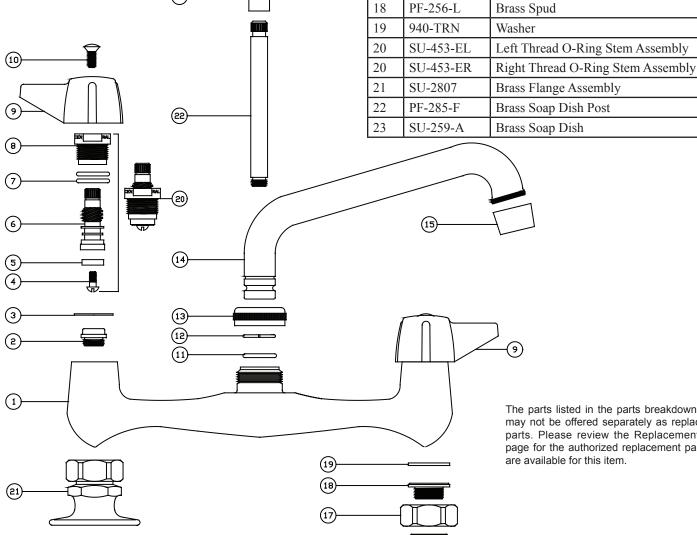
PF-256-L

Dort #

#	Part #	Description
1	2831-CP	Brass Faucet Body
2	263-BC	Bronze Seat
3	1028-Y	Nylon Gasket
4	104	Brass Seat Washer Screw
5	901-WNN	Seat Washer
6	453-FL	Brass Left Thread O-Ring Stem
6	453-FL	Brass Right Thread O-Ring Stem
7	1038-453	O-Ring

#	Part #	Description
8	453-EWC	Brass Left Thread O-Ring Bonnet
8	453-EWH	Brass Right Thread O-Ring Bonnet
9	523-C	Handle Indexed "C"
9	523-Н	Handle Indexed "H"
10	107-F	Brass Phillips Head Screw
11	1038-KN	O-Ring
12	166-FN	Stainless Steel Snap Ring
13	PF-782-D	Brass Spout Nut
14	PF-2924	Brass Swivel Spout
15	30-M	Femal Aerator
16	2807	Brass Offset Flange
17	PF-2843-49	Brass Hex Spout Nut

Description



The parts listed in the parts breakdown above may not be offered separately as replacement parts. Please review the Replacement Parts page for the authorized replacement parts that are available for this item.